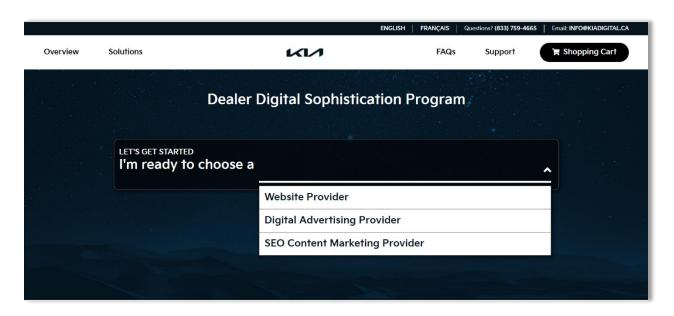
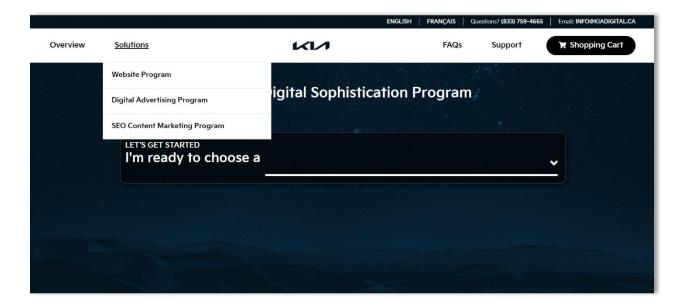
Dealer Digital Sophistication Program Enrollment Process

Step 1: Go to www.kiadealerdigital.ca



Step 2: Select which solution you would like to enroll in from the "Solution" drop down.



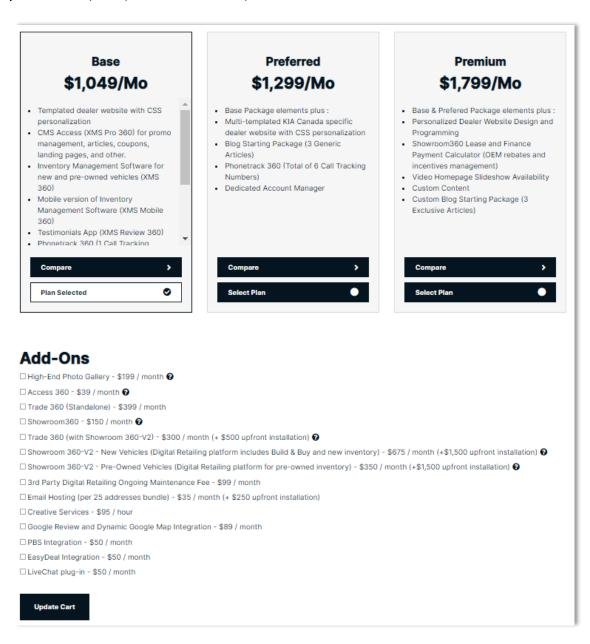
Step 3: Click the "Enroll" icon

360 Agency

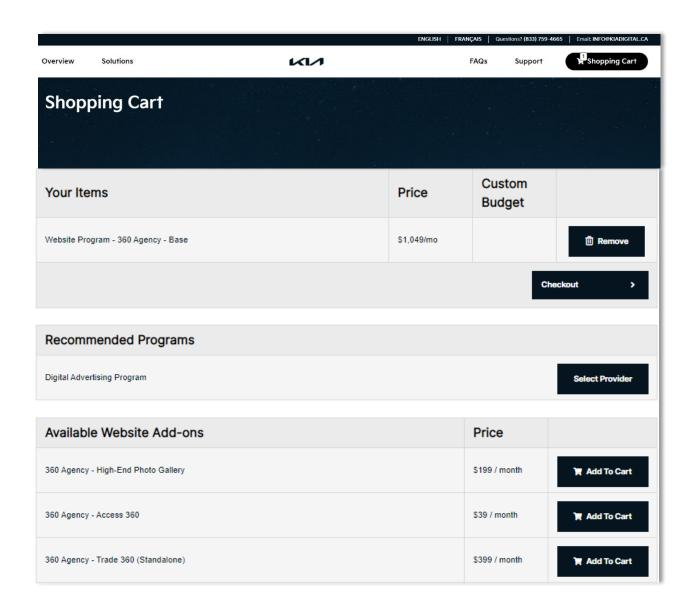
The Power to Drive Forward. 360 Agency is a leading agency in the field of integrated and innovative solutions for connected car dealerships. We are a multidisciplinary agency of enthusiasts and experts grouped together from five companies, working together, to help your dealership achieve its goals and objectives to find success. From ecommerce websites to powerful management software, we create solutions to consolidate your physical and virtual automobile dealerships. Drop by our agency to refuel your business and propel your sales



Step 4: Select your plan and click "Update Cart".

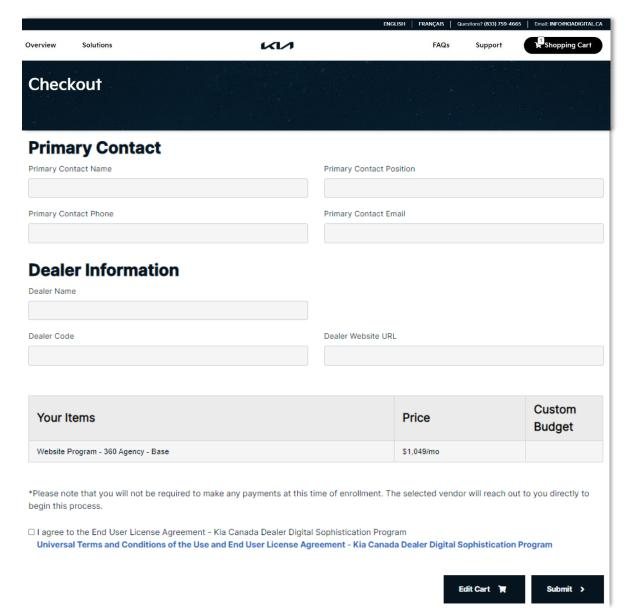


Step 5: When ready to check out, click the "Shopping Cart" icon in the top right corner of the website and review your items and proceed to "Checkout".



Step 6: Fill out the necessary information and click "Submit".

*Please note that you will not be required to make any payments at this time of enrollment. The selected vendor will reach out to you directly to begin this process.



A member of the Kia Digital Consultant team will follow up with you within one business day to confirm your enrollment.

If you would like to unenroll in any of the products or services in the Dealer Digital Program, please reach out to the Kia Digital Consultant team. (833) 759-4665, info@kiadigital.ca